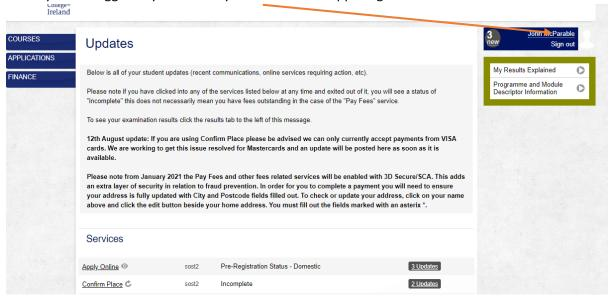
How to Register Online – Returning Students

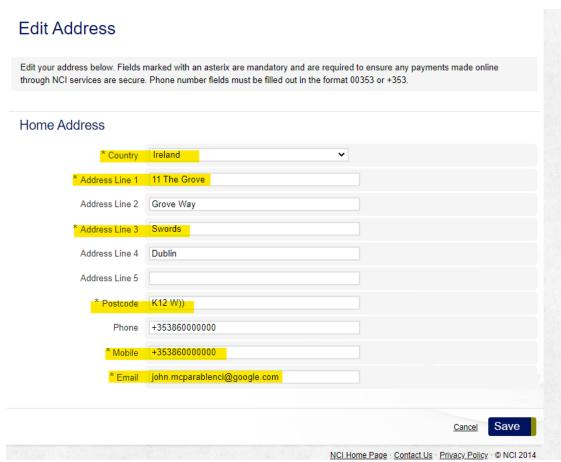
- Student can register online by accessing <u>MyDetails</u>.
- If you have not done so already you will need to <u>reset your password for MyDetails</u>.
- You will need access to a computer with internet connection and a credit/debit card.
- Please note we cannot process mastercard payments at this time. If you wish to use a
 mastercard it is recommended that you log into MyDetails and access Confirm Place to
 check your minimum payment; you can then call 1850 221 721 (option 3) to make a
 payment over the phone.
- Alternatively you can make a payment by bank transfer. Please see the next page for bank details.
- Registration must be completed at least 48 hours before your first class commences or you
 will not have access to your online classroom.
- There are certain courses exempt from the below process please see the <u>Returning Students</u> section for details on how to register.

Registration Step by Step

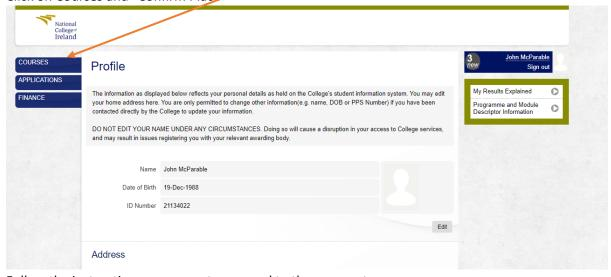
- 1. Reset your My Details password here if required.
- 2. Login to MyDetails.
- 3. When prompted remember your username is x and your student number e.g. x19100000
- 4. When you are logged in you will see your name in the upper right corner of the screen.



- 5. Click on your name BEFORE proceeding to Confirm Place
- 6. Click on the edit button beside your home address and ensure all fields marked with an asterix are filled out.



- 7. Click Save.
- 8. Click on Courses and "Confirm Place"



9. Follow the instructions on screen to proceed to the payment page.

Bank Transfer Details

Please ensure you place your student number as the transfer reference.

BANK NAME: Bank Of Ireland

ACCOUNT NAME: National College of Ireland

BANK ACCOUNT NUMBER: 17527802

SORT CODE: 90-01-72

BANK ADDRESS: Ranelagh, Dublin 6

SWIFT CODE: BOFIIE2D

IBAN: IE38 BOFI 9001 9917527802

BIC CODE: BOFIIE2D